


ROI Results Summary

BREAKTHROUGH SIMPLICITY + FASTER CLOSE PROCESS = ROI REALIZED

If you would like to schedule a demonstration of Adra, please contact us.

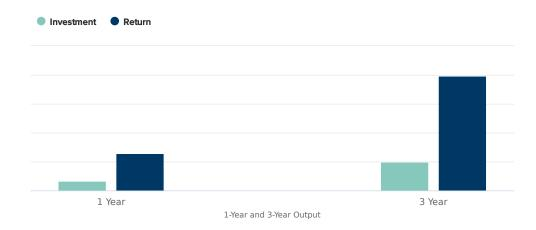




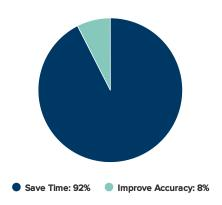
ROI SUMMARY

Your 3-year ROI is: Months until investment pays back: Overall 3-year value created: Monthly cost of waiting: \$3,05% \$3,00

Your Investment vs. Your Return (Cumulative)



How Adra by Trintech Can Help You



The Return-on-Investment (ROI) and other financial calculations performed by this tool are based on data provided by Trintech customers and various assumptions and estimates only. The actual ROI realized by customers may vary from the estimates provided. Trintech offers this tool to assist customers with evaluating Record to Report solutions, however, Trintech and Hobson & Company (the firm that created the tool) are not responsible for the accuracy of any estimates.



BENEFIT SUMMARY

Savo	Ti	ma
Save		me

Reduce annual write-offs by 16 %	\$29,673
Improve Accuracy	
Reduce time spent on the financial close process by 50 %	\$86,664
Reduce time spent on balance sheet reconciliations by 77%	\$177,950
Reduce time spent matching transactions by 70 %	\$101,108

TOTAL VALUE OVER 3 YEARS

\$395,395



USER INPUTS

Select Products: ☑ Matcher ☑ Balancer ☑ Task Manager	
Average number of transactions per year	100,000
Average ETE hours/month spont matching transactions	
Average FTE hours/month spent matching transactions	100
Average FTE hours/month spent reconciling balance sheet	160
Number of users	
Number of users	15
Average FTE hours/month spent preparing and completing close tasks	120
Average annual value of write-offs	\$ 60,000

Want a more personalized, detailed analysis?

An Adra by Trintech representative will be in contact with you soon.